## Survey on Climate Change

## First Quarter 2013 Social Weather Report March 19-22, 2013 National Survey

## Report for: <u>The World Bank Group</u>



Copyrighted material strictly confidential. Not authorized for quotation, publication or release. For information of The World Bank Group only.



## First Quarter 2013 Social Weather Survey

		Fieldwork <u>Dates</u>	Sample <u>Sizes</u>	Error <u>Margins</u>
PHILIPPINES	:	Mar 19-22	1,800	<b>±2%</b>
Metro Manila	:	Mar 19-22	300	<b>± 6</b>
<b>Balance Luzon</b>	:	Mar 19-22	300	<b>± 6</b>
Visayas	:	Mar 19-22	300	<b>± 6</b>
Mindanao	:	Mar 19-22	<b>900</b> *	± 3

### \*Mindanao had an oversample of 600 respondents in ARMM



3

# Socio-Demographic Characteristics



4

### AREA, LOCALE, SEX, AGE, CIVIL STATUS, CLASS, EDUCATION, MAR 2013

Area (Weighted) NCR BAL. LUZON VISAYAS MINDANAO	14.3% 43.4 19.1 23.2	Civil status No spouse/partner Married With partner	23.1% 67.2 9.7
Locale (ascertained)		Economic Class	
URBÁN	54.5	ABC	3.1
RURAL	45.5	D	73.1
Sex (pre-determined)		E	23.8
MÄLE	50.0	Education	
FEMALE	50.0	None/Some elem.	14.5
Age			30.7
18-24	13.6	Elem. grad./Some HS	
25-34	20.3	HS/Voc. grad./Some coll.	43.8
35-44	23.7	Coll. grad./Post coll.	11.0
45-54	19.7		
55 and above	22.7		



## FREQUENCY OF WATCHING TV, LISTENING TO RADIO, READING **NEWSPAPER, AND LANGUAGE USED AT HOME, MAR 2013**

Frequency of watching TV		Frequency of reading new	spaper
3+ hours daily 1-2 hours daily Less than an hour daily A few days per week Seldom Never	28.1% 23.6 10.5 6.6 28.1 2.9	Daily A few times a week Weekly Not even once a week Seldom Never	4.6% 2.3 3.3 72.1 1.0 16.2
Frequency of listening to ra 3+ hours daily 1-2 hours daily Less than an hour daily A few days per week Seldom Never	ndio 8.2 7.7 5.0 7.2 66.1 5.6	Language used at home Filipino Cebuano Hiligaynon Kankanaey Tuasug Maranao Iluko Bicol Others	45.9 16.4 7.1 5.2 4.5 4.4 4.2 3.5 8.7



**First Quarter 2013 Social Weather Report** March 19-22, 2013 National Survey

4.6%

## **CLIMATE CHANGE QUESTION ITEMS [1/8]**

#### STATEMENT CARD

ANG PAGBABAGO NG PANAHON O "CLIMATE CHANGE" AY SANHI NG PAGTAAS NG TEMPERATURA NG MUNDO O "GLOBAL WARMING" BUNGA NG PAGTAAS NG MGA "GREENHOUSE GAS EMISSIONS" O PAGLALABAS NG MGA HANGIN TULAD NG CARBON DIOXIDE AT METHANE. ANG MGA HANGIN O GAS NA ITO AY MULA SA MGA GAWAIN TULAD NG PAGKAKALBO NG MGA GUBAT AT PAGGAMIT NG MGA PETROLYO O "FOSSIL FUELS" PARA SA PAGGAWA NG KURYENTE AT PAGPAPA-ANDAR NG MGA SASAKYAN.

Climate change is due to global warming or the increase in global temperature resulting from increase in greenhouse gas emissions, i.e., emission of gases such as carbon dioxide and methane. These gases are generated by activities such as deforestation and use of fossil fuels for energy generation and transportation.

160. Dati na po ba ninyong alam ang mga ito o ngayon lamang?

Did you know of these previously or only now?

DATI PANG ALAM (Know of previously) NGAYON LAMANG ALAM (Know only now)

Social WEATHER STATIONS Founded 1985 Statistics for Advocacy 1 2

## **CLIMATE CHANGE QUESTION ITEMS [2/8]**

161. Sa inyong palagay, ano ang ranggo ng Pilipinas kumpara sa ibang bansa tungkol sa pagdami ng greenhouse gas emissions o paglalabas ng mga hangin tulad ng carbon dioxide at methane? Ito po ba ay MATAAS na ang ibig sabihin ay marami ang greenhouse gas emissions nito; o KATAMTAMAN lamang; o MABABA?

In your opinion, what is the rank of the Philippines compared to other countries in the increase of greenhouse gas emissions or the emission of gases such as carbon dioxide and methane? Is it at the TOP which means that its greenhouse emissions are high; or MEDIUM or LOW?

MATAAS (Top)	1
KATAMTÀMÁŃ (Medium)	2
MABABA (Low)	3

162. Paano po ninyo ilalarawan ang inyong kaalaman tungkol sa epekto ng pagbabago ng panahon o "climate change" sa Pilipinas? Ang kaalaman po ba ninyo dito ay... (SHOWCARD)

How much do you know about the expected impact of climate change in the Philippines? Do you have...(SHOWCARD) knowledge?

MALAWAK (Extensive)	1
BAHAGYA NGUNIT SÁPAT (Partial but sufficient)	2
KAUNTI LAMANG (Only a little)	3
HALOS WALA O WALA (Almost nothing or nothing)	4



8

## **CLIMATE CHANGE QUESTION ITEMS [3/8]**

163. Sa inyong pagkakaalam, ano po ang naidudulot na epekto ng pagbabago ng panahon o "climate change"? (ONE ANSWER ONLY)

To your knowledge, what effect does climate change bring about? (ONE ANSWER ONLY)

### VERBATIM ANSWER:

164. Sa inyong palagay, ano po ang maaaring gawin upang paghandaan o mapahina ang mga epekto ng pagbabago ng panahon o climate change? (ONE ANSWER ONLY)

In your opinion, what can be done to prepare for or soften the effects of climate change? (ONE ANSWER ONLY)

### VERBATIM ANSWER: \_\_\_\_\_

165. Sa nakaraang tatlong taon, kayo po ba o ang inyong pamilya o ang inyong komunidad ay nakaranas na mismo ng mga epekto ng pagbabago ng panahon o "climate change"? KUNG OO: Sa pangkalahatan, gaano po ka-seryoso ang mga epektong ito?

In the past three years, have you, your family or your community personally experienced the impacts of climate change? IF YES: How serious were these effects?

1
2
3
4



9

## **CLIMATE CHANGE QUESTION ITEMS [4/8]**

166. Sa nakaraang 3 taon, alin po sa mga sumusunod ang nagawa na ninyo mismo – direkta man o hindi direkta - patungkol sa mga gawain na naglalayong mabawasan ang "climate risk" o mga panganib na dulot ng pagbabago ng panahon o "climate change"? (SHOWCARD) (MULTIPLE RESPONSE ALLOWED)

In the past 3 years, which of the following have you participated in or personally done – either directly or indirectly – to reduce climate risk or risks resulting from climate change? (SHOWCARD) (MULTIPLE RESPONSE ALLOWED)

 LUMAPIT SA ISANG TAUHAN NG LOKAL NA PAMAHALAAN (Contacted a local government employee)
 1

 LUMAPIT SA ISANG TAUHAN NG NASYONAL NA PAMAHALAAN (Contacted a national government employee)
 2

 LUMAPIT SA HALAL NA SENADOR O KONGRESISTA (Contacted elected senators or legislative representatives)
 3

 LUMAPIT SA MGA OPISYAL NG PARTIDO O IBA PANG ORGANISASYONG PULITIKAL (Contacted officials of political parties or other political organizations)
 4

LUMAPIT SA KINATAWAN NG ISANG PRIBADONG ORGANISASYON O NGO (GRUPO NG MAGSASAKA, MGA UNYON, RELIHIYOSONG GRUPO, GRUPO NG KARAPATANG PANTAO, INTEREST GROUPS) (Contacted representative of non-government/civil society organizations (farmers' associations, unions, religious groups, human rights groups, interests groups) 5



## **CLIMATE CHANGE QUESTION ITEMS [5/8]**

LUMAPIT SA MGA TRADISYONAL NA LIDER NG KOMUNIDAD (Contacted traditional leaders/community leaders)	6
LUMAPIT SA MGA MA-IMPLUWENSIYANG MGA TAO (Contacted other influential people)	7
NAGBIGAY NG DONASYON NA PERA AT MGA BAGAY (Gave donations in cash and in kind)	8
MAKIPAG-UGNAYAN SA IBA UPANG ILAHAD ANG ISYU O PUMIRMA (Got together with others to raise an issue or sign a petition)	NG PETISYON 9
SUMALI SA DEMONSTRASYON NG PAGPROTESTA O PAGMAMART (Attended a demonstration or protest march)	SA 10
GUMAMIT NG LAKAS O DAHAS PARA SA LAYUNIN (Used force or violence for a the cause)	11
IBA PA, PAKITUKOY (Others, please specify)	()
WALANG GINAWA (Did not do anything)	99



11

## **CLIMATE CHANGE QUESTION ITEMS [6/8]**

167. At sa nakaraang 3 taon, alin po sa mga sumusunod ang nagawa na ninyo mismo – direkta man o hindi direkta - patungkol sa mga gawain na naglalayong mabawasan ang "carbon dioxide emissions" o paglalabas ng carbon dioxide mula sa mga gawain tulad ng pagkakalbo ng mga gubat at paggamit ng petrolyo sa paggawa ng kuryente o pagpapa-andar ng mga sasakyan? (SHOWCARD) (MULTIPLE RESPONSE ALLOWED)

In the past 3 years, which of the following have you participated in or personally done – either directly or indirectly –to reduce carbon dioxide emissions from activities such as deforestation and using fossil fuels for energy generation or transportation? (SHOWCARD) (MULTIPLE RESPONSE ALLOWED)

LUMAPIT SA ISANG TAUHAN NG LOKAL NA PAMAHALAAN<br/>(Contacted a local government employee)1LUMAPIT SA ISANG TAUHAN NG NASYONAL NA PAMAHALAAN<br/>(Contacted a national government employee)2LUMAPIT SA HALAL NA SENADOR O KONGRESISTA<br/>(Contacted elected senators or legislative representatives)3LUMAPIT SA MGA OPISYAL NG PARTIDO O IBA PANG ORGANISASYONG PULITIKAL<br/>(Contacted officials of political parties or other political organizations)4LUMAPIT SA KINATAWAN NG ISANG PRIBADONG ORGANISASYON O NGO<br/>(GRUPO NG MAGSASAKA, MGA UNYON, RELIHIYOSONG GRUPO, GRUPO NG<br/>KARAPATANG PANTAO, INTEREST GROUPS) (Contacted representative of

non-government/civil society organizations (farmers' associations, unions, religious groups, human rights groups, interests groups) 5



12

## **CLIMATE CHANGE QUESTION ITEMS [7/8]**

LUMAPIT SA MGA TRADISYONAL NA LIDER NG KOMUNIDAD (Contacted traditional leaders/community leaders)	6
LUMAPIT SA MGA MA-IMPLUWENSIYANG MGA TAO (Contacted other influential people)	7
NAGBIGAY NG DONASYON NA PERA AT MGA BAGAY (Gave donations in cash and in kind)	8
MAKIPAG-UGNAYAN SA IBA UPANG ILAHAD ANG ISYU O PUMIRMA (Got together with others to raise an issue or sign a petition)	NG PETISYON 9
SUMALI SA DEMONSTRASYON NG PAGPROTESTA O PAGMAMART (Attended a demonstration or protest march)	SA 10
GUMAMIT NG LAKAS O DAHAS PARA SA LAYUNIN (Used force or violence for a the cause)	11
IBA PA, PAKITUKOY (Others, please specify)	()
WALANG GINAWA (Did not do anything)	99



## **CLIMATE CHANGE QUESTION ITEMS [8/8]**

168-172. GAANO PO KAYO NASISIYAHAN O HINDI NASISIYAHAN SA MGA SUMUSUNOD NA INSTITUSYON TUNGKOL SA (<u>PROGRAMS OR ACTIVITIES</u>) NA TUMUTUGON SA PAGBABAGO NG PANAHON O "CLIMATE CHANGE"? MASASABI BA NINYONG KAYO AY **LUBOS NA NASISIYAHAN, MEDYO NASISIYAHAN, HINDI TIYAK KUNG NASISIYAHAN O HINDI, MEDYO HINDI NASISIYAHAN**, O **LUBOS NA HINDI NASISIYAHAN**? PAKISAGOT PO ANG MGA ITO SA PAMAMAGITAN NG PAGLALAGAY NG BAWAT KARD SA NAAANGKOP NA LUGAR SA RATING BOARD NA ITO.

How satisfied or dissatisfied are you with the following institutions' performance in <u>(programs or activities</u>) responding to climate change? Would you say that you are **VERY SATISFIED**, **SOMEWHAT SATISFIED**, **UNDECIDED IF SATISFIED OR NOT**, **SOMEWHAT DISSATISFIED**, or **VERY DISSATISFIED**? You may indicate your answers by placing each card on the appropriate box on this rating board.

		Qs. 168-172						
	(SHUFFLE CARDS – RATING BOARD) (Qs 168-172)	<u>LN</u>	<u>MN</u>	HT <u>N/HN</u>	<u>MHN</u>	<u>LHN</u>	<u>HA</u>	<u>R</u>
168.	PAMAHALAANG NASYONAL SA PAGPAPATUPAD NG MGA BATAS NA TUMUTUGON SA PAGBABAGO NG PANAHON O "CLIMATE CHANGE" (The national government in implementing laws responding to climate change)	1	2	3	4	5	8	9
169.	KONGRESO SA PAGGGAWA NG MGA BATAS NA TUMUTUGON SA PAGBABAGO NG PANAHON O "CLIMATE CHANGE" (Congress in making laws responding to climate change)	1	2	3	4	5	8	9
170.	LOKAL NA PAMAHALAAN SA PAGPAPATUPAD NG MGA BATAS NA TUMUTUGON SA PAGBABAGO NG PANAHON O "CLIMATE CHANGE" SA INYONG LUGAR (The local government in implementing laws responding to climate change in one's locality)	1	2	3	4	5	8	9
171.	MGA NON-GOVERNMENT ORGANIZATIONS O NGOS SA MGA ADBOKASIYA NA TUMUTUGON SA PAGBABAGO NG PANAHON O "CLIMATE CHANGE" (Non-Government Organizations or NGOs in advocacies responding to climate change)	1	2	3	4	5	8	9
172.	ANG PRIBADONG SEKTOR SA MGA ADBOKASIYA NA TUMUTUGON SA PAGBABAGO NG PANAHON O "CLIMATE CHANGE" (Private sector in advocacies responding to climate change)	1	2	3	4	5	8	9

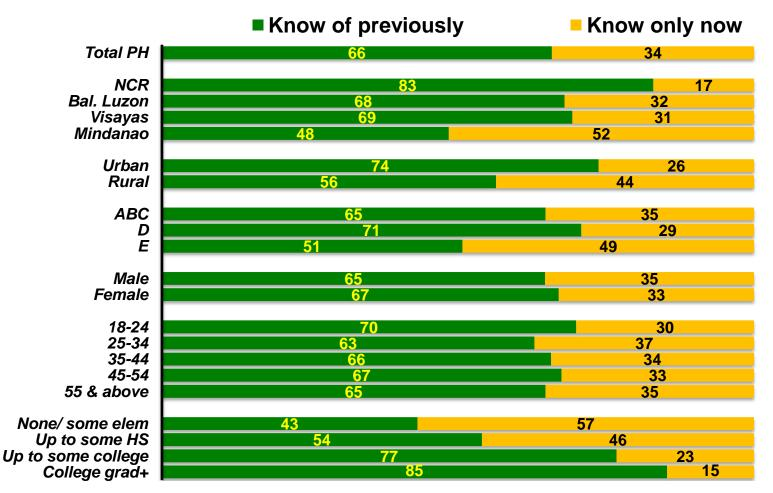
14

# Basic Knowledge and Opinion on Climate Change



15

### AWARENESS ON CLIMATE CHANGE, BY AREA, LOCALE, CLASS, SEX, AGE, AND EDUCATION, MAR 2013



Q160. STATEMENT CARD: Climate change is due to global warming or the increase in global temperature resulting from increase in greenhouse gas emissions, i.e., emission of gases such as carbon dioxide and methane. These gases are generated by activities such as deforestation and use of fossil fuels for energy generation and transportation. Did you know of these previously or only now?



16

### **OPINION ON THE RANK OF THE PHILIPPINES COMPARED TO OTHER** COUNTRIES IN THE INCREASE OF GREENHOUSE GAS EMISSONS, BY AREA, LOCALE, CLASS, SEX, AGE, AND EDUCATION, MAR 2013

	<b>–</b> Тор	Medium	■ Low
Total PH	25	55	18
NCR	41	49	10
Bal. Luzon	23	64	12
Visayas	34	45	20
Mindanao	13	53	32
Urban	<u>30</u>	56	<u>14</u>
Rural	20	55	23
ABC	36	56	8
D	26	57	16
E	22	51	27
Male	28	52	<u>19</u>
Female	23	59	17
18-24	30	52	16
25-34	25	56	19
35-44	24	56	20
45-54	28	52	20
55 & above	23	59	16
None/ some elem	12	55	30
Up to some HS	19	61	19
Jp to some college	33	52	14
College grad+	30	53	16

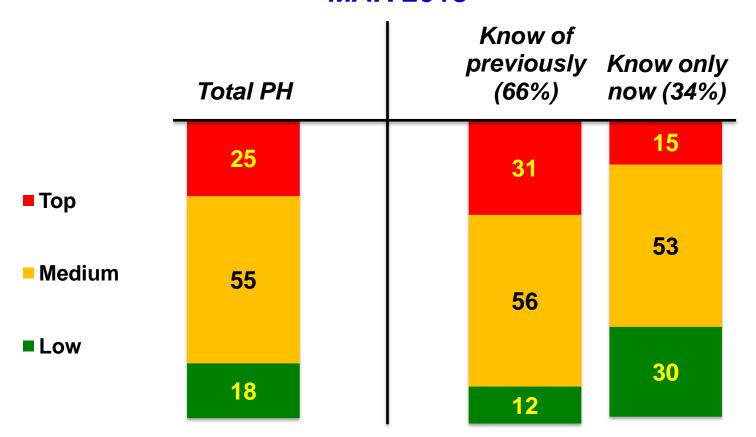
Don't Know and Refused responses are not shown.

Q161. In your opinion, what is the rank of the Philippines compared to other countries in the increase of greenhouse gas emissions or the emission of gases such as carbon dioxide and methane? Is it at the TOP which means that its greenhouse emissions are high; or MEDIUM or LOW?



U Up to

### OPINION ON THE RANK OF THE PHILIPPINES COMPARED TO OTHER COUNTRIES IN THE INCREASE OF GREENHOUSE GAS EMISSONS, BY AWARENESS ON CLIMATE CHANGE, MAR 2013



Don't Know and Refused responses are not shown.

Q161 . In your opinion, what is the rank of the Philippines compared to other countries in the increase of greenhouse gas emissions or the emission of gases such as carbon dioxide and methane? Is it at the TOP which means that its greenhouse emissions are high; or MEDIUM or LOW?



# Knowledge, Opinion, and Personal Experience on the <u>Impacts</u> of Climate Change





### KNOWLEDGE ABOUT THE EXPECTED IMPACT OF CLIMATE CHANGE IN THE PHILIPPINES, BY AREA, LOCALE, CLASS, SEX, AGE, AND EDUCATION, MAR 2013

	■ Extensive	Partial bu	t sufficient	Only a l	ittle 📕 Almo	st nothing or nothing
Total PH	12	3	5		38	14
	16		47			32 6
Bal. Luzon	14		36		38	11
Visayas	14		35		37	13
Mindanao	5	27		44		24
Urban	14		39		37	10
Rural	11	32			40	18
ABC	13		47		2	8 11
D	13	3	6		39	12
E	9	33			37	20
_ Male		34			41	13
Female	13		37		36	14
18-24	17		38		31	14
25-34	12		42		31	14
35-44	11	34			42	12
45-54	12	32			44	12
55 & above	11	32			40	17
None/ some elem	4	26		38		32
Up to some HS	8	25		48		20
Jp to some college	16		43			35 6
College grad+	20		48			25 7

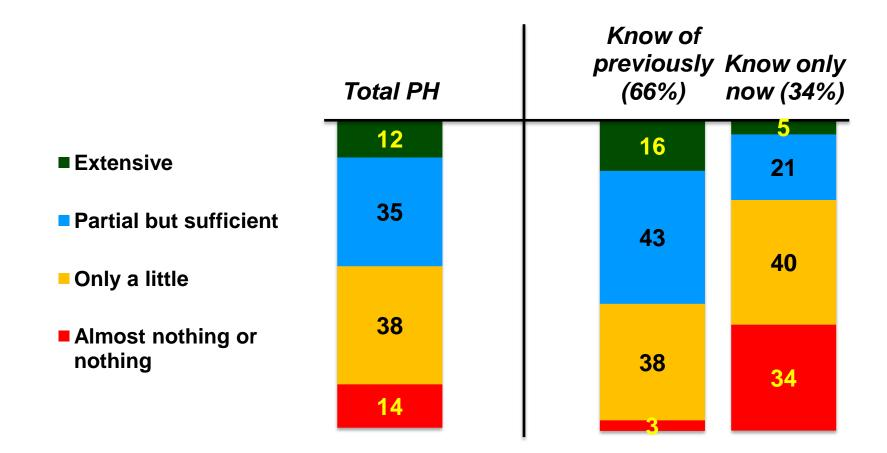
Don't Know responses are not shown.

U Up to

Q162. How much do you know about the expected impact of climate change in the Philippines? Do you have...(SHOWCARD) EXTENSIVE, PARTIAL BUT SUFFICIENT, ONLY A LITTLE, OR ALMOST NOTHING OR NOTHING knowledge?



## KNOWLEDGE ABOUT THE EXPECTED IMPACT OF CLIMATE CHANGE IN THE PHILIPPINES BY AWARENESS ON CLIMATE CHANGE, MAR 2013



Don't Know responses are not shown.

Q162. How much do you know about the expected impact of climate change in the Philippines? Do you have...(SHOWCARD) EXTENSIVE, PARTIAL BUT SUFFICIENT, ONLY A LITTLE, OR ALMOST NOTHING OR NOTHING knowledge?



21

## **KNOWLEDGE ON EFFECTS BROUGHT ABOUT BY CLIMATE CHANGE, PHILIPPINES, MAR 2013**

% who mentioned Increased incidence of illnesses 50% Greater frequency and/or amplified impact of calamities 8 Unbearably hot weather 8 Damages to agriculture and other sources of livelihood 6 Erratic or unpredictable weather 6 Degradation of forests and other natural resources 2 Depletion of the ozone layer Loss of properties and lives Heightened levels of pollution Rise in prices of commodities and water and power consumption 0.3Rise in sea level 0.1 Others None (Climate change does not bring about any significant effect) 3 Don't know/ Can't tell 11

Refused responses are not shown. Q163. To your knowledge, what effect does climate change bring about? (ONE ANSWER ONLY)



22

## OPINION ON WHAT CAN BE DONE TO PREPARE FOR OR SOFTEN THE EFFECTS OF CLIMATE CHANGE, PHILIPPINES, MAR 2013

% who mentioned

Plant trees Avoid or minimize burning of garbage especially plastic	24% 10
Prohibit or regulate logging and burning down of trees	8
Observe healthy practices and store medicines	8
Keep the environment clean through proper waste management	8
Implement regulations to minimize pollution (e.g. for cars, factories, etc.)	3
Stay indoors or bring weather protection when going outside	2
Avoid using plastic/ Use green products	2
Be prepared in case of calamities/ Keep a stash of food and cash	2
Pray/ Accept that whatever happens is God's will	1
Be informed about climate change and the weather	1
Conserve fuel and electricity or use alternative sources of energy	1
It is the government's responsibility to address the effects of climate change	1
Abide by pro-environment rules/ programs	0.4
Others	2
None/ I can't do anything about climate change	4
Don't know/ can't tell	20

No Answer and Refused responses are not shown.

Q164. In your opinion, what can be done to prepare for or soften the effects of climate change? (ONE ANSWER ONLY)



23

### PERSONAL EXPERIENCE ON THE IMPACTS OF CLIMATE CHANGE IN THE PAST THREE YEARS, BY AREA, LOCALE, CLASS, SEX, AGE, AND EDUCATION, MAR 2013

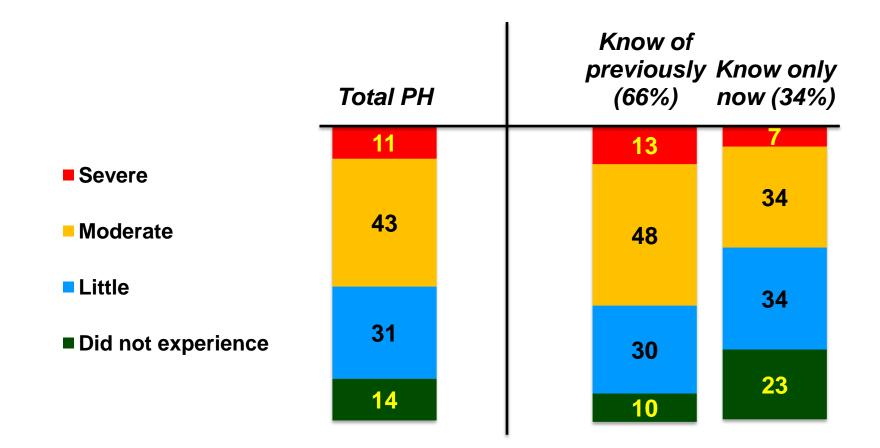
	■ Severe	Moderate	Little	Did not experience	
Total PH	11	43		31	14
NCR Bal. Luzon Visavas	<u>14</u> <u>10</u>	52 45 41		25 31 33	8 13
Visayas Mindanao	10	35	33	<b>33</b>	<u>15</u> 20
Urban Rural	<u>12</u> 10	48 37	32	30 2	<u>10</u> 20
ABC D E		46 44 39		26 31 33	21 13 18
Male Female	<u>12</u> 10	42 44		32 30	<u>14</u> 15
18-24 25-34 35-44 45-54 55 & above	11 10 12 11	48 40 43 42 42 42		24 35 34 29 32	14 14 12 16 15
None/ some elem Up to some HS Up to some college College grad+	5 10 13 13	34 39 49 44	36	36 26 31	23 14 12 12

Don't Know responses are not shown.

Q165. In the past three years, have you, your family or your community personally experienced the impacts of climate change? IF YES: How serious were these effects? (SEVERE, MODERATE, LITTLE, or DID NOT EXPERIENCE)



### PERSONAL EXPERIENCE ON THE IMPACTS OF CLIMATE CHANGE IN THE PAST THREE YEARS, BY AWARENESS ON CLIMATE CHANGE, MAR 2013



Don't Know responses are not shown.

Q165. In the past three years, have you, your family or your community personally experienced the impacts of climate change? IF YES: How serious were these effects? (SEVERE, MODERATE, LITTLE, or DID NOT EXPERIENCE)

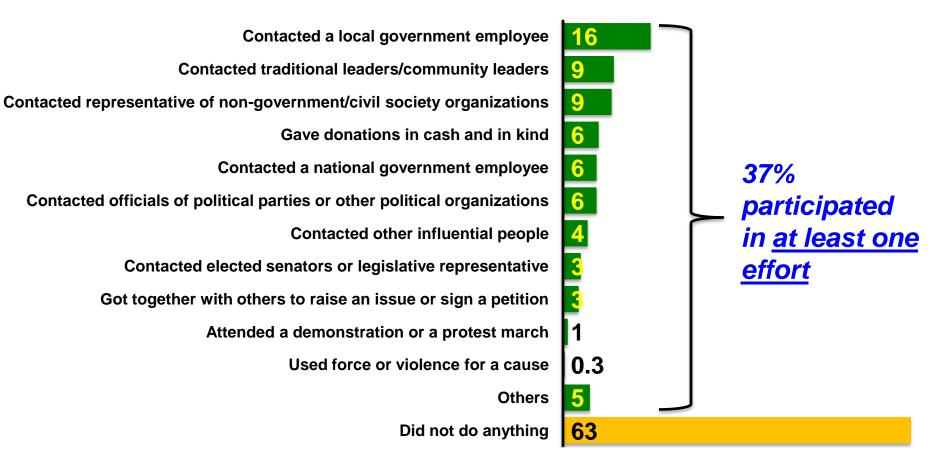


## **Participation in Efforts to Address Climate Change**

26



### PERSONAL PARTICIPATION IN EFFORTS TO REDUCE CLIMATE RISK(S) RESULTING FROM CLIMATE CHANGE IN THE PAST THREE YEARS, PHILIPPINES, MAR 2013



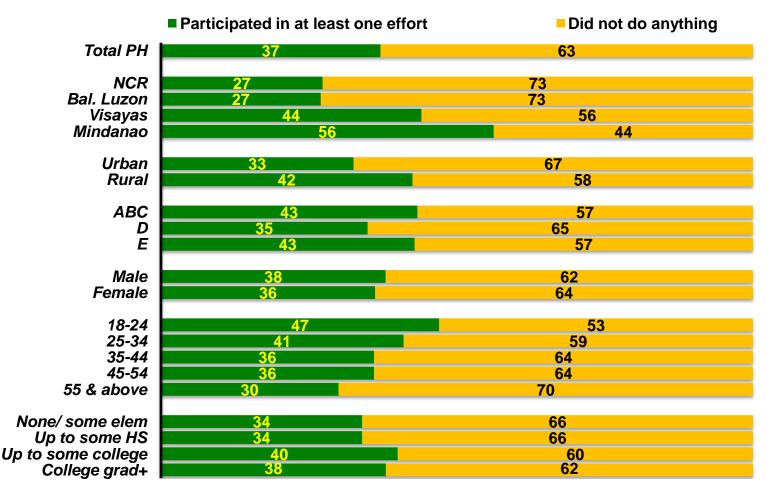
Don't Know responses are not shown.

Q166. In the past 3 years, which of the following have you participated in or personally done – either directly or indirectly – to reduce climate risk or risks resulting from climate change? (SHOWCARD) (MULTIPLE RESPONSE ALLOWED)



27

### PERSONAL PARTICIPATION IN EFFORTS TO REDUCE CLIMATE RISK(S) RESULTING FROM CLIMATE CHANGE IN THE PAST THREE YEARS, BY AREA, LOCALE, CLASS, SEX, AGE, AND EDUCATION, MAR 2013

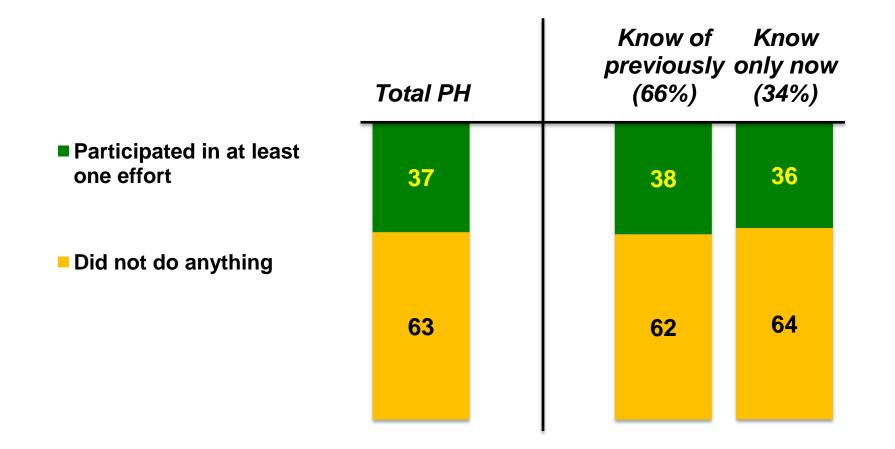


Don't Know responses are not shown.

Q166. In the past 3 years, which of the following have you participated in or personally done – either directly or indirectly – to reduce climate risk or risks resulting from climate change? (SHOWCARD) (MULTIPLE RESPONSE ALLOWED)



### PERSONAL PARTICIPATION IN EFFORTS TO REDUCE CLIMATE RISK(S) RESULTING FROM CLIMATE CHANGE IN THE PAST THREE YEARS, BY AWARENESS ON CLIMATE CHANGE, MAR 2013



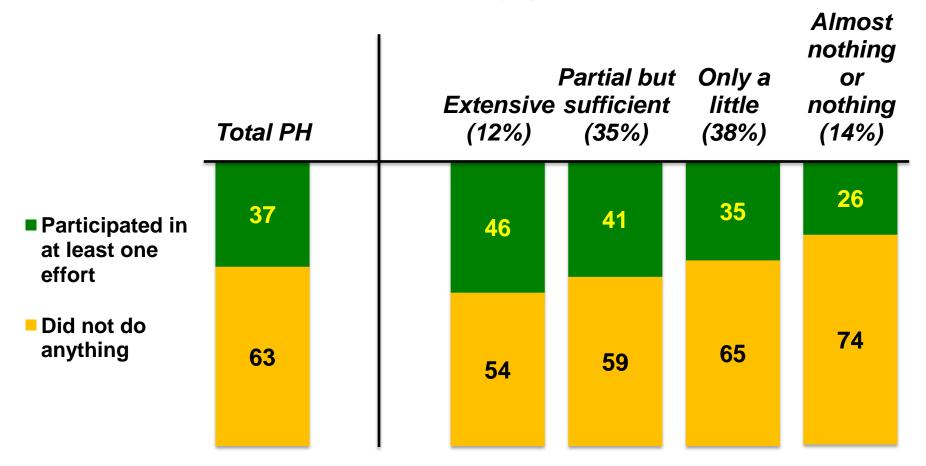
Don't Know responses are not shown.

Q166. In the past 3 years, which of the following have you participated in or personally done – either directly or indirectly – to reduce climate risk or risks resulting from climate change? (SHOWCARD) (MULTIPLE RESPONSE ALLOWED)



29

### PERSONAL PARTICIPATION IN EFFORTS TO REDUCE CLIMATE RISK(S) RESULTING FROM CLIMATE CHANGE IN THE PAST THREE YEARS, BY KNOWLEDGE ABOUT THE EXPECTED IMPACT OF CLIMATE CHANGE, MAR 2013

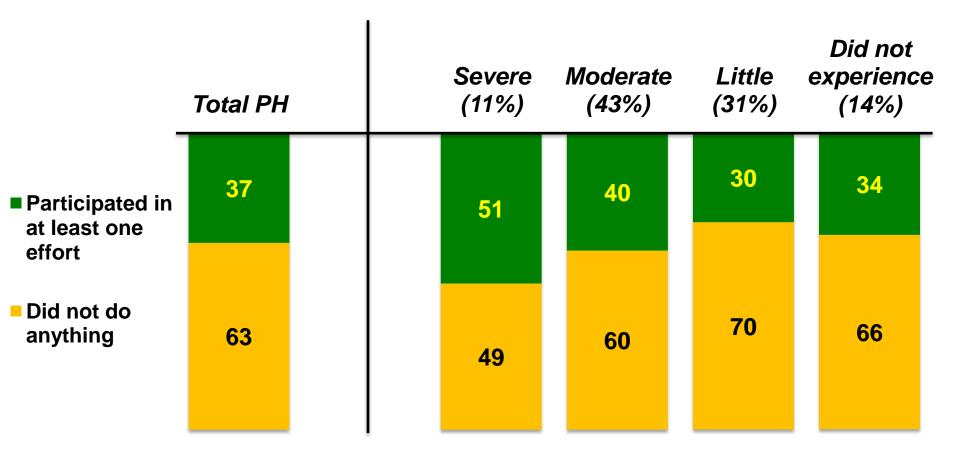


Don't Know responses are not shown.

Q166. In the past 3 years, which of the following have you participated in or personally done – either directly or indirectly – to reduce climate risk or risks resulting from climate change? (SHOWCARD) (MULTIPLE RESPONSE ALLOWED)



PERSONAL PARTICIPATION IN EFFORTS TO REDUCE CLIMATE RISK(S) RESULTING FROM CLIMATE CHANGE IN THE PAST THREE YEARS, BY PERSONAL EXPERIENCE ON THE IMPACTS OF CLIMATE CHANGE IN THE PAST THREE YEARS, MAR 2013



Don't Know responses are not shown.

Q166. In the past 3 years, which of the following have you participated in or personally done – either directly or indirectly – to reduce climate risk or risks resulting from climate change? (SHOWCARD) (MULTIPLE RESPONSE ALLOWED)

**First Quarter 2013 Social Weather Report** 

March 19-22, 2013 National Survey



### PERSONAL PARTICIPATION IN EFFORTS TO REDUCE CARBON DIOXIDE EMISSIONS FROM ACTIVITIES SUCH AS DEFORESTATION AND USING FOSSIL FUELS FOR ENERGY GENERATION OR TRANSPORTATION IN THE PAST THREE YEARS, PHILIPPINES, MAR 2013



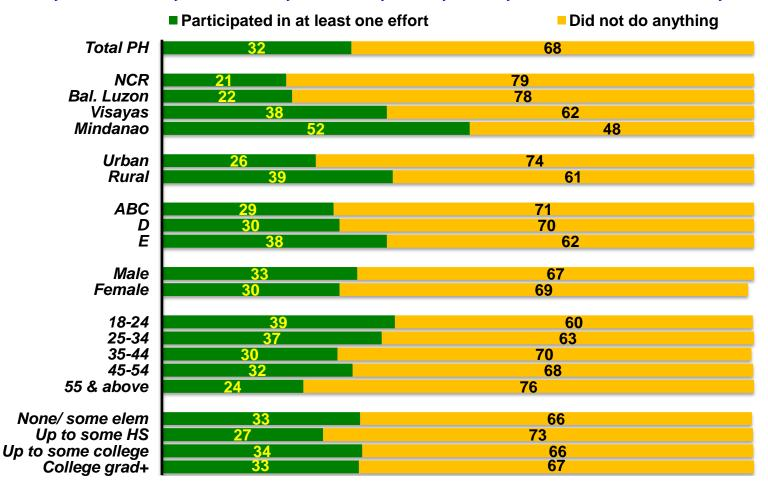
Don't Know responses are not shown.

Q167. In the past 3 years, which of the following have you participated in or personally done – either directly or indirectly–to reduce carbon dioxide emissions from activities such as deforestation and using fossil fuels for energy generation or transportation?



32

PERSONAL PARTICIPATION IN EFFORTS TO REDUCE CARBON DIOXIDE EMISSIONS FROM ACTIVITIES SUCH AS DEFORESTATION AND USING FOSSIL FUELS FOR ENERGY GENERATION OR TRANSPORTATION IN THE PAST THREE YEARS, BY AREA, LOCALE, CLASS, SEX, AGE, AND EDUCATION, MAR 2013

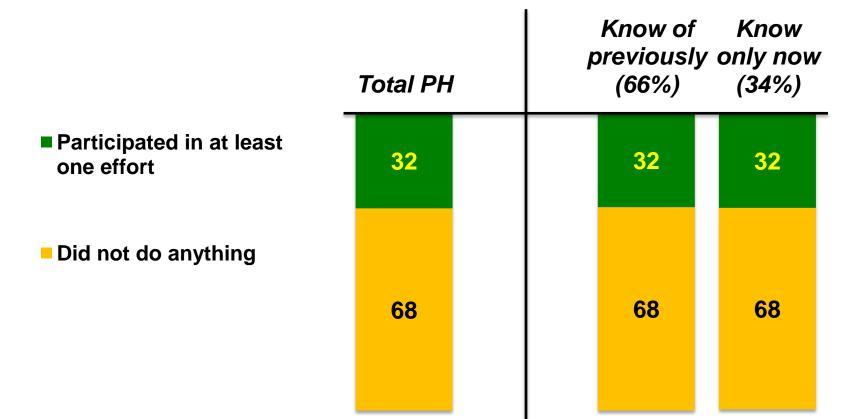


Don't Know responses are not shown.

Q167. In the past 3 years, which of the following have you participated in or personally done – either directly or indirectly–to reduce carbon dioxide emissions from activities such as deforestation and using fossil fuels for energy generation or transportation?



### PERSONAL PARTICIPATION IN EFFORTS TO REDUCE CARBON DIOXIDE EMISSIONS FROM ACTIVITIES SUCH AS DEFORESTATION AND USING FOSSIL FUELS FOR ENERGY GENERATION OR TRANSPORTATION IN THE PAST THREE YEARS, BY AWARENESS ON CLIMATE CHANGE, MAR 2013

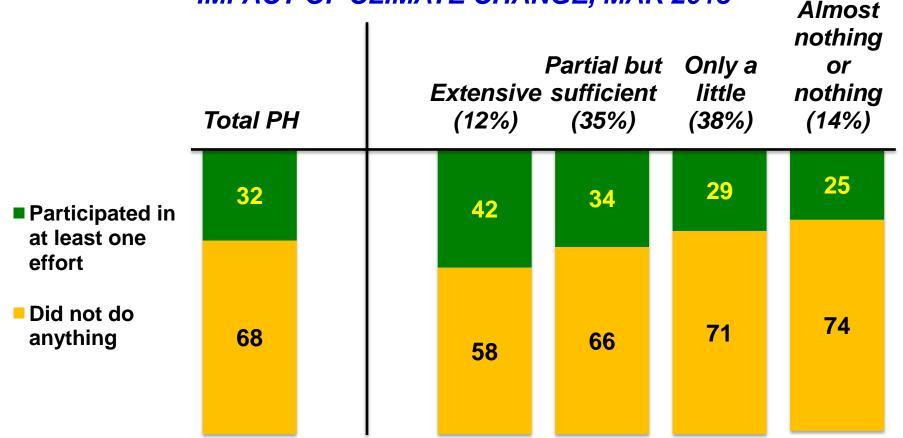


Don't Know responses are not shown.

Q167. In the past 3 years, which of the following have you participated in or personally done – either directly or indirectly–to reduce carbon dioxide emissions from activities such as deforestation and using fossil fuels for energy generation or transportation?



PERSONAL PARTICIPATION IN EFFORTS TO REDUCE CARBON DIOXIDE EMISSIONS FROM ACTIVITIES SUCH AS DEFORESTATION AND USING FOSSIL FUELS FOR ENERGY GENERATION OR TRANSPORTATION IN THE PAST THREE YEARS, BY KNOWLEDGE ABOUT THE EXPECTED IMPACT OF CLIMATE CHANGE, MAR 2013

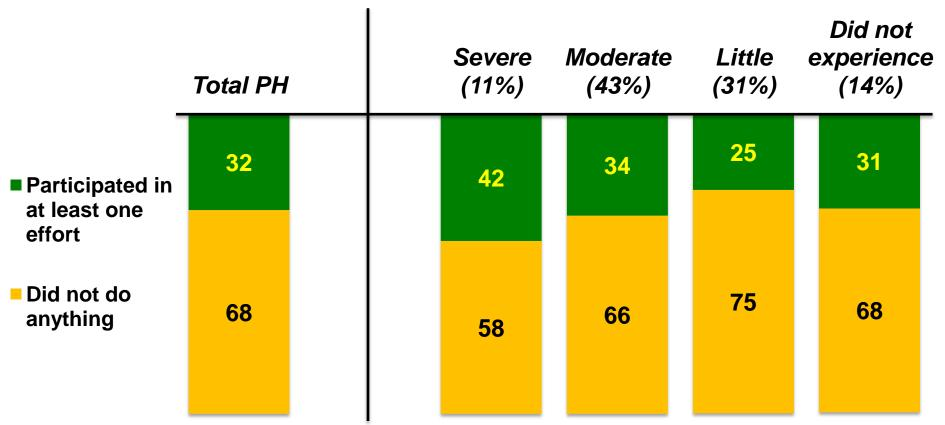


Don't Know responses are not shown.

Q167. In the past 3 years, which of the following have you participated in or personally done – either directly or indirectly–to reduce carbon dioxide emissions from activities such as deforestation and using fossil fuels for energy generation or transportation?



PERSONAL PARTICIPATION IN EFFORTS TO REDUCE CARBON DIOXIDE EMISSIONS FROM ACTIVITIES SUCH AS DEFORESTATION AND USING FOSSIL FUELS FOR ENERGY GENERATION OR TRANSPORTATION IN THE PAST THREE YEARS, BY PERSONAL EXPERIENCE ON THE IMPACTS OF CLIMATE CHANGE IN THE PAST THREE YEARS, MAR 2013



Don't Know responses are not shown.

Q167. In the past 3 years, which of the following have you participated in or personally done – either directly or indirectly–to reduce carbon dioxide emissions from activities such as deforestation and using fossil fuels for energy generation or transportation?

**First Quarter 2013 Social Weather Report** 

March 19-22, 2013 National Survey



Satisfaction with Selected Institutions' Performance in Programs/ Activities **Responding to Climate Change** 



# SATISFACTION WITH SELECTED INSTITUTIONS' PERFORMANCE IN PROGRAMS OR ACTIVITIES RESPONDING TO CLIMATE CHANGE, PHILIPPINES, MAR 2013

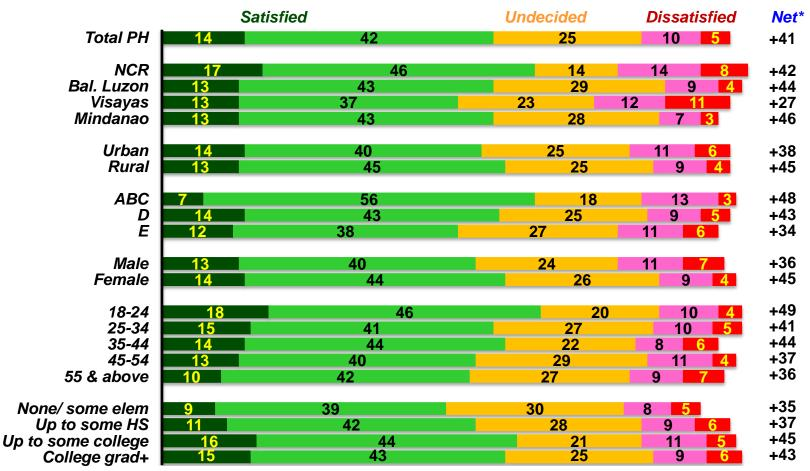
The national government in	Satisfied		Undecided		Dis- satisfied	Net*
implementing laws responding to climate change	14	42		25	10 5	+41
Non-Government Organizations or NGOs in advocacies responding to climate change	14	38		30	84	+40
The local government in implementing laws responding to climate change in one's locality	15	39		29	95	+39
Private sector in advocacies responding to climate change	14	38		31	95	+38
Congress in making laws responding to climate change	14	37	2	28	13 5	+32

\*% Satisfied minus %Dissatisfied, correctly rounded. Don't Know and Refused responses are not shown.

Q168-172. How satisfied or dissatisfied are you with the following institutions' performance in <u>(programs or activities</u>) responding to climate change? Would you say that you are VERY SATISFIED, SOMEWHAT SATISFIED, UNDECIDED IF SATISFIED OR NOT, SOMEWHAT DISSATISFIED, or VERY DISSATISFIED? You may indicate your answers by placing each card on the appropriate box on this rating board.



### SATISFACTION WITH "<u>THE NATIONAL GOVERNMENT IN IMPLEMENTING</u> <u>LAWS RESPONDING TO CLIMATE CHANGE</u>", BY AREA, LOCALE, CLASS, SEX, AGE, AND EDUCATION, MAR 2013

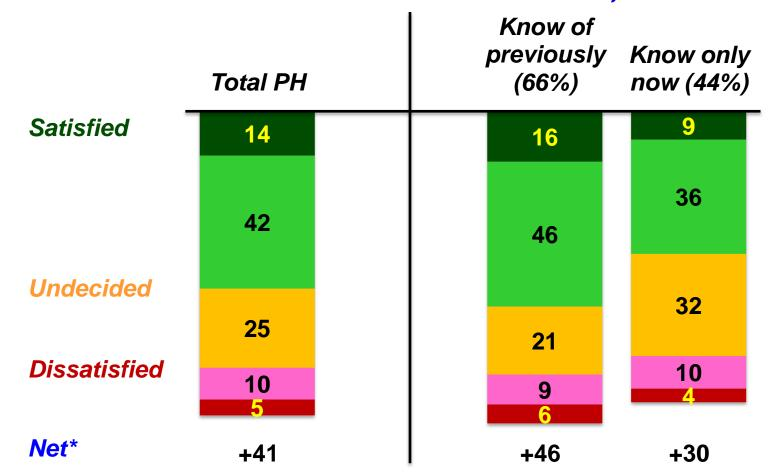


\*% Satisfied minus %Dissatisfied, correctly rounded. Don't Know and Refused responses are not shown.

Q168. How satisfied or dissatisfied are you with the following institutions' performance in (programs or activities) responding to climate change? Would you say that you are VERY SATISFIED, SOMEWHAT SATISFIED, UNDECIDED IF SATISFIED OR NOT, SOMEWHAT DISSATISFIED, or VERY DISSATISFIED? You may indicate your answers by placing each card on the appropriate box on this rating board.



## SATISFACTION WITH "<u>THE NATIONAL GOVERNMENT IN</u> <u>IMPLEMENTING LAWS RESPONDING TO CLIMATE CHANGE</u>", BY AWARENESS ON CLIMATE CHANGE, MAR 2013



\*% Satisfied minus %Dissatisfied, correctly rounded. Don't Know and Refused responses are not shown.

Q168. How satisfied or dissatisfied are you with the following institutions' performance in (programs or activities) responding to climate change? Would you say that you are VERY SATISFIED, SOMEWHAT SATISFIED, UNDECIDED IF SATISFIED OR NOT, SOMEWHAT DISSATISFIED, or VERY DISSATISFIED? You may indicate your answers by placing each card on the appropriate box on this rating board.



### SATISFACTION WITH "CONGRESS IN MAKING LAWS RESPONDING TO CLIMATE CHANGE", BY AREA, LOCALE, CLASS, SEX, AGE, AND **EDUCATION, MAR 2013**

	Satisfied		Undecided	Dissatisfied	Net*
Total PH	14	37	28	13 5	+32
NCR	20	39	18	12 9	+37
Bal. Luzon	13	37	30	14 3	+34
Visayas	12	33		6 10	+18
Mindanao	12	38	31	9 4	+37
Urban	15	35	28	14 6	+31
Rural	12	39	28	12 5	+34
ABC	10	51	18	15 4	+42
D	14	37	28	12 6	+33
E	13	34	28	15 4	+27
Male	14	34	27	15 6	+27
Female	14	39	28	11 4	+37
18-24	20	29	26	17 5	+27
25-34	13	40	27	11 6	+37
35-44	12	38	28	12 5	+33
45-54	13	36	27	16 4	+30
55 & above	12	37	30	11 6	+31
None/ some elem	9	36	33	9 5	+32
Up to some HS	11	35	29	15 5	+27
Jp to some college	17	37	23	15 5	+34
. College grad+	15	36	34	7 7	+38

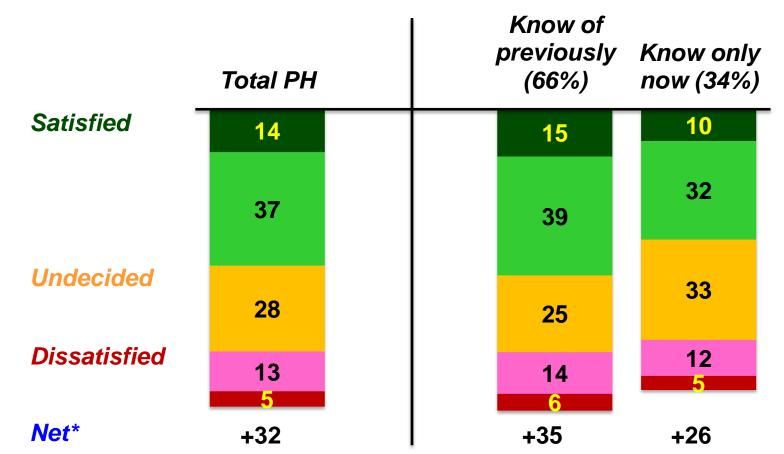
\*% Satisfied minus %Dissatisfied, correctly rounded. Don't Know and Refused responses are not shown.

Q169. How satisfied or dissatisfied are you with the following institutions' performance in (programs or activities) responding to climate change? Would you say that you are VERY SATISFIED, SOMEWHAT SATISFIED, UNDECIDED IF SATISFIED OR NOT, SOMEWHAT DISSATISFIED, or VERY DISSATISFIED? You may indicate your answers by placing each card on the appropriate box on this rating board.



Up to

## SATISFACTION WITH "<u>CONGRESS IN MAKING LAWS</u> <u>RESPONDING TO CLIMATE CHANGE</u>", BY AWARENESS ON CLIMATE CHANGE, MAR 2013



\*% Satisfied minus %Dissatisfied, correctly rounded. Don't Know and Refused responses are not shown.

Q169. How satisfied or dissatisfied are you with the following institutions' performance in (programs or activities) responding to climate change? Would you say that you are VERY SATISFIED, SOMEWHAT SATISFIED, UNDECIDED IF SATISFIED OR NOT, SOMEWHAT DISSATISFIED, or VERY DISSATISFIED? You may indicate your answers by placing each card on the appropriate box on this rating board.



### SATISFACTION WITH "THE LOCAL GOVERNMENT IN IMPLEMENTING LAWS RESPONDING TO CLIMATE CHANGE IN ONE'S LOCALITY", BY AREA, LOCALE, CLASS, SEX, AGE, AND EDUCATION, MAR 2013

	Satisfied		Undecided	Dissatisfied	Net*
Total PH	15	39	29	9 5	+39
NCR	18	47	18	9 6	+50
Bal. Luzon	15	38	34	8 2	+42
Visayas	13	37	22 12		+27
Mindanao	13	37	30	10 4	+36
Urban	16	39	26	9 5	+41
Rural	13	38	32	10 4	+37
ABC	7	39	35	9 2	+35
D	15	40	28	9 5	+41
E	15	35	29	10 5	+34
Mala		07	00		. 0.0
Male	14	37	29	10 6	+36
Female	15	40	28	9 4	+43
18-24	22	34	24	12 6	+37
25-34	13	41	30	8 5	+41
35-44	15	40	26	8 4	+44
45-54	15	38	31	11 3	+39
55 & above	11	39	31	9 6	+35
		-			
None/ some elem	11	36	34	7 4	+37
Up to some HS	12	38	31	10 5	+35
Jp to some college	18	39	26	10 5	+42
College grad+	11	44	27	9 5	+41

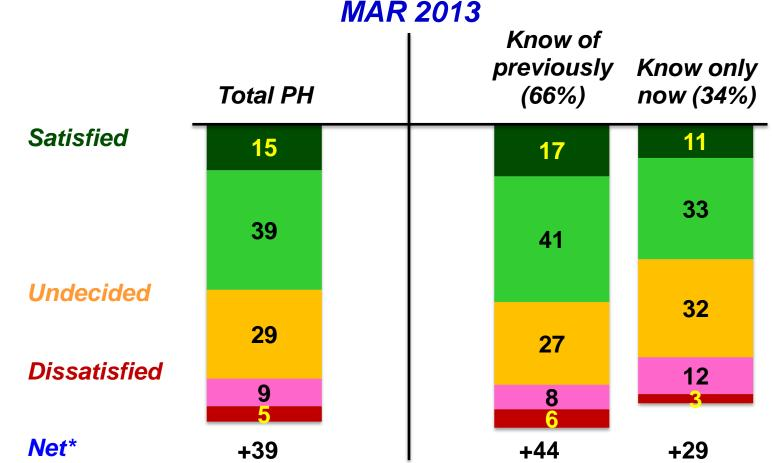
\*% Satisfied minus %Dissatisfied, correctly rounded. Don't Know and Refused responses are not shown.

Q170. How satisfied or dissatisfied are you with the following institutions' performance in (programs or activities) responding to climate change? Would you say that you are VERY SATISFIED, SOMEWHAT SATISFIED, UNDECIDED IF SATISFIED OR NOT, SOMEWHAT DISSATISFIED, or VERY DISSATISFIED? You may indicate your answers by placing each card on the appropriate box on this rating board.



Up to

# SATISFACTION WITH "<u>THE LOCAL GOVERNMENT IN</u> <u>IMPLEMENTING LAWS RESPONDING TO CLIMATE CHANGE IN</u> <u>ONE'S LOCALITY</u>", BY AWARENESS ON CLIMATE CHANGE,

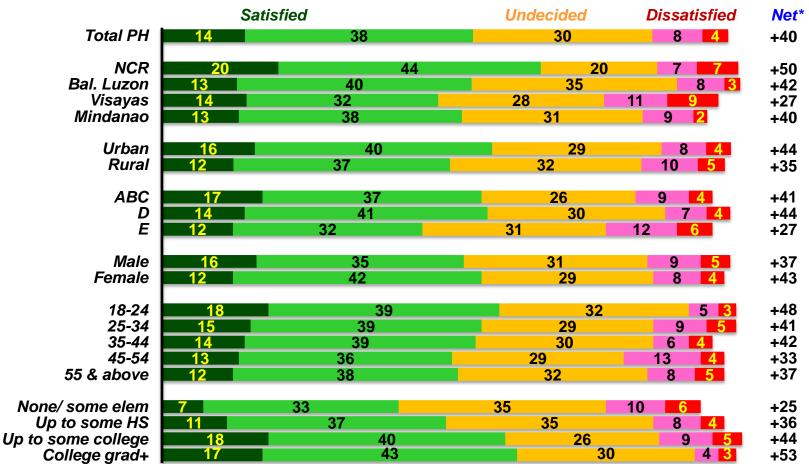


\*% Satisfied minus %Dissatisfied, correctly rounded. Don't Know and Refused responses are not shown.

Q170. How satisfied or dissatisfied are you with the following institutions' performance in (programs or activities) responding to climate change? Would you say that you are VERY SATISFIED, SOMEWHAT SATISFIED, UNDECIDED IF SATISFIED OR NOT, SOMEWHAT DISSATISFIED, or VERY DISSATISFIED? You may indicate your answers by placing each card on the appropriate box on this rating board.



### SATISFACTION WITH "<u>NON-GOVERNMENT ORGANIZATIONS OR NGOs</u> <u>IN ADVOCACIES RESPONDING TO CLIMATE CHANGE</u>", BY AREA, LOCALE, CLASS, SEX, AGE, AND EDUCATION, MAR 2013

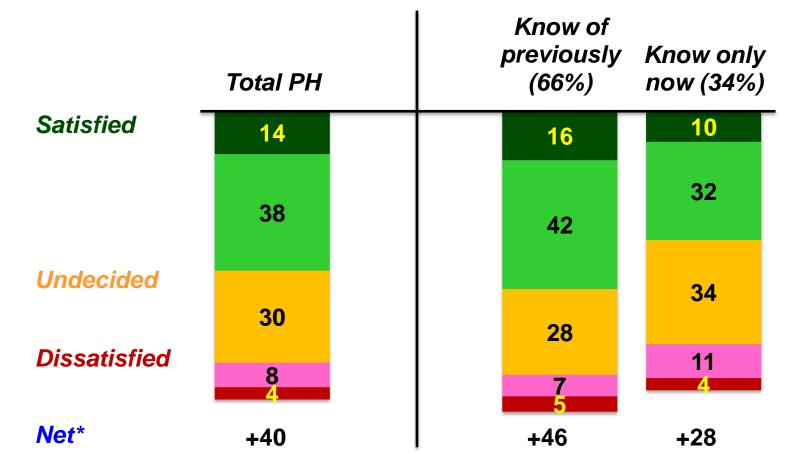


\*% Satisfied minus %Dissatisfied, correctly rounded. Don't Know and Refused responses are not shown.

Q171. How satisfied or dissatisfied are you with the following institutions' performance in (programs or activities) responding to climate change? Would you say that you are VERY SATISFIED, SOMEWHAT SATISFIED, UNDECIDED IF SATISFIED OR NOT, SOMEWHAT DISSATISFIED, or VERY DISSATISFIED? You may indicate your answers by placing each card on the appropriate box on this rating board.



# SATISFACTION WITH "<u>NON-GOVERNMENT ORGANIZATIONS OR</u> <u>NGOS IN ADVOCACIES RESPONDING TO CLIMATE CHANGE</u>", BY AWARENESS ON CLIMATE CHANGE, MAR 2013



\*% Satisfied minus %Dissatisfied, correctly rounded. Don't Know and Refused responses are not shown.

Q171. How satisfied or dissatisfied are you with the following institutions' performance in (programs or activities) responding to climate change? Would you say that you are VERY SATISFIED, SOMEWHAT SATISFIED, UNDECIDED IF SATISFIED OR NOT, SOMEWHAT DISSATISFIED, or VERY DISSATISFIED? You may indicate your answers by placing each card on the appropriate box on this rating board.



### SATISFACTION WITH "<u>PRIVATE SECTOR IN ADVOCACIES RESPONDING</u> <u>TO CLIMATE CHANGE</u>", BY AREA, LOCALE, CLASS, SEX, AGE, AND EDUCATION, MAR 2013

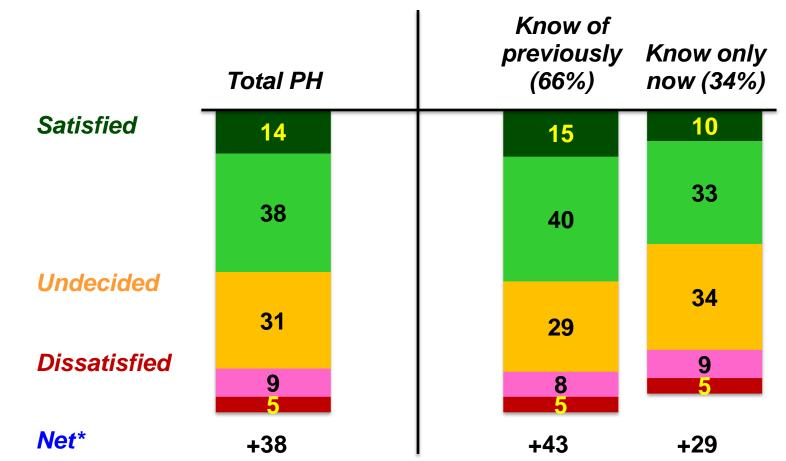
	Satisfied	Undecide	d Dissatisfied Net*
Total PH	<b>14</b> 38	31	9 5 +38
NCR Bal. Luzon Visayas Mindanao	17         13       40         13       31         13       36		21     8     7     +46       5     7     2     +43       12     10     +23       8     3     +37
Urban Rural	15         38           13         37	29 33	9 5 +39 8 4 +37
ABC D E	14         39           15         39           11         33	46 30 33	25     3     6     +50       8     5     +41       11     5     +28
Male Female	<b>14</b> 37 <b>14</b> 38	30 31	9 5 +37 8 4 +39
18-24 25-34 35-44 45-54 55 & above	14     39       17     3       14     39       12     37       12     36	33 8 3 29 29 32	
None/ some elem Up to some HS Up to some college College grad+	7         34           10         35           18         35           14         35	33 37 38 26 47	10       5       +26         9       4       +32         9       5       +43         26       4       6       +52

\*% Satisfied minus %Dissatisfied, correctly rounded. No Answer, Don't Know and Refused responses are not shown.

Q172. How satisfied or dissatisfied are you with the following institutions' performance in (programs or activities) responding to climate change? Would you say that you are VERY SATISFIED, SOMEWHAT SATISFIED, UNDECIDED IF SATISFIED OR NOT, SOMEWHAT DISSATISFIED, or VERY DISSATISFIED? You may indicate your answers by placing each card on the appropriate box on this rating board.



## SATISFACTION WITH "<u>PRIVATE SECTOR IN ADVOCACIES</u> <u>RESPONDING TO CLIMATE CHANGE</u>", BY AWARENESS ON CLIMATE CHANGE, MAR 2013



\*% Satisfied minus %Dissatisfied, correctly rounded. No Answer, Don't Know and Refused responses are not shown.

Q172. How satisfied or dissatisfied are you with the following institutions' performance in <u>(programs or activities</u>) responding to climate change? Would you say that you are VERY SATISFIED, SOMEWHAT SATISFIED, UNDECIDED IF SATISFIED OR NOT, SOMEWHAT DISSATISFIED, or VERY DISSATISFIED? You may indicate your answers by placing each card on the appropriate box on this rating board.









52 Malingap Street, Sikatuna Village, Quezon City, 1101 Philippines Telephone Nos. (632) 926-4308, (632) 924-4458, (632) 924-4458, Fax (632) 920-2181 E-mail Address: sws\_info@sws.org.ph Homepage: http://www.sws.rg.ph

SOCIAL WEATHER STATIONS Jounded 1985 Statistics for Advocacy





THE SWS MISSION IS TO GENERATE DATA -

to help eyes to see - Education
 to cause hearts to feel - Conscientization
 to help minds to understand - Analysis







# Quot homines tot sententiae

# As Many Opinions As There are People

